



Turn-Key 14 Amp Laser Diode Control Electronics and Mounting System for High Power Fiber Coupled Pumps

- All-Inclusive Control Electronics and Mounting System with Pre-Configured Mounting Plate for Your Laser Diode Package Style
- Current & TEC Controller + Cooled Mount + Cables
- Precision 14 Amp Current Source with 112 Watt TEC / Peltier Temperature Controller
- Standard Models Available for Lumics and Lumentum 2-Pin Laser Diodes and Many other Fiber Coupled Packages
- USB and LabView Drivers Available
- Manufactured by OsTech, Offered by Laser Lab Source Worldwide

LDC-500X DATA SHEET



www.LaserLabSource.com phone: 406.219.1472 1820 W. Lincoln Street Bozeman, MT 59715






DATA SHEET

LDC-500X Product Overview:

This high power control solution is an all-inclusive system for controlling high power single emitter pump laser diodes. It is optimized for 808nm ~ 980nm multimode fiber coupled pumps from companies such as Lumentum, Lumics and II-VI laser enterprise. This system includes a precision current source, a full PID temperature controller, an actively cooled heat sink and all required cables. The current source offers industry leading protection for your laser diode. The heat sink and TEC cooled mounting plate offer a high performance pre-configured mounting solution. The LDC-500X is an affordable, high performance solution for safely powering your laser and running at a stable temperature in laboratory environments. Standard mounting hole footprint patterns are available for many different module types. Refer to the specification table for common package type configurations. Or send us the data sheet for your laser and we will customize the mounting hole pattern on request.



www.LaserLabSource.com phone: 406.219.1472



manufactured by **OSTECHE**

LDC-500X SPECIFICATIONS

LASER DIODE CURRENT SOURCE

Output Current Range:	0.00 - 14.00 Amps
Compliance Voltage Range:	0.10 - 6.00 Volts
Current Noise & Ripple (rms):	< 1% of Full Scale Current
Current Setpoint Resolution:	5.0 mA
Current Setpoint Accuracy:	± 0.5%
Current Stability (4 hours):	≤ 100 ppm (@ full scale)
Current Limit Setpoint Accuracy:	± 2%
Photodiode Current Measurement Accuracy:	$\pm 0.5\%$
Photodiode Current Measurement Range:	0.00 - 700 μΑ

THERMOELECTRIC (TEC) TEMPERATURE CONTROLLER

TEC Output Power Total:	112 Watts
TEC Output Current Range (bipolar):	± 8.00 Amps
TEC Output Voltage Range (bipolar) :	± 14.00 Volts
Temperature Sensor Inputs:	10 k Ω Thermistor, NTC, PT100, PT1000
TEC Control Loop Algorithm:	Full P.I.D.
P.I.D. Variables:	User Adjustable to Optimize Temp. Settling Speed
TEC Setpoint Resolution:	0.01°C
TEC Output Stability:	\pm 0.01°C (subject to ambient temp. stability)
Temperature Range:	-25°C to 150°C
Factory Set Default Lower Temperature Limit:	5°C
Factory Set Default Upper Temperature Limit:	35°C

MOUNTING PLATE, HEAT SINK & CABLES

Cooling Method:	TEC-Peltier Cooler, Fan for Waste Heat Removal	
TEC Rating (max):	9 Amps, 17 Volts	
Heat Sink Thermal Load Maximum:	38 Watts (@25°C)	
Fan Rated Input Voltage 24 VDC (supplied by controller)		
Fan Rated Input Current:	300 mA (supplied by controller)	
Mounting Plate Material:	Anodized Aluminum	
Mounting Plate Area:	105 mm x 75mm	
Mounting Plate Hole Footprint:	Customer Specified Package Style	
Mounting Plate Integrated Thermistor:	10 kΩ	
Electrical Connector to Controller:	DSUB, 15-pin	
System Includes 1 x 1.5 meter Current Interface Cable (50A rated)		
System Includes 1 x 1.5 meter TEC Control Interface Cable (20A rated)		





LDC-500X SPECIFICATIONS

MODULATION & QCW PULSE MODE

Internal Pulse Generator QCW Pulse Width Rise Time:
Pulse Time Base Accuracy:
QCW MODE 1:

QCW MODE 2: External Trigger to Internal Pulse Generator:

MODULATION Input (BNC): MODULATION BNC Input Impedance: MODULATION Input Voltage Range: 20 µsec to CW ± 1.0% User Adjustable Pulse Width and Repetition Rate using Internal Pulse Generator Rising Edge Triggered QCW Pulse with Internally Adjusted Pulse Width Digital (TTL) or Analog 10K ohm MODULATION Input 0 ~ 4 Volts (4V = Max Current)

INTEGRATED LASER DIODE PROTECTION FEATURES

User Programmable Soft-Start Current Ramp to Setpoint
Soft-Start Current Ramp Default Set to 300 Milliseconds
Current Limit
Temperature Limits (Upper and Lower)
Open Circuit Detection
Short Circuit when Laser Diode Current Turned OFF
ESD and Power Surge Clamp
Reverse Voltage Transient Clamp
Factory Pre-Set Default Upper Temperature Limit: 35°C
AC Line Filter
Rear Panel Keylock Switch and Interlock

CONTROLLER COMPUTER INTERFACE

RS232 Standard	
USB Optional:	
LabView Drivers Included	

POWER SUPPLY, WEIGHT AND DIMENSIONS

Power Input:	Universal 90 ~ 230 VAC, 50/60 Hz
System Weight (total):	~ 10 kg
Dimensions:	200mm x 105mm x 85mm

POWER SUPPLY, WEIGHT AND DIMENSIONS

LDC-500X/L4 (Lumentum L4)

LDC-500X/TO-220 (Lumics 2-Pin)

LDC-500X/HHL (Fiber Coupled HHL)

LDC-500X/BMU (II-VI 2-pin)

LDC-500X/CS (Customer Specified - Contact Us)Dimensions:

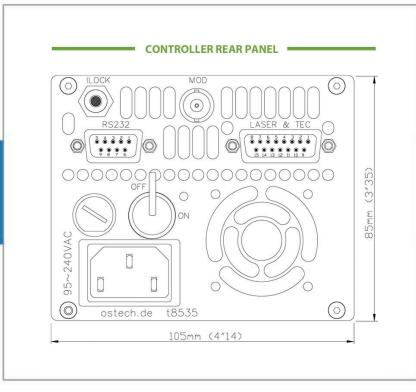
200mm x 105mm x 85mm

\$95.00 (Option SVC-USB)





DATA SHEET

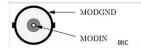


REAR PANEL LASER DIODE BIAS AND TEC CONNECTOR

current and TEC controller connectors, 15 pin female DSUB

PIN.No	Abbr.	Function
1;2	LANO+	Laser Diode Anode (+)
3	T2	Temperature Sensor 2 Input, default NTC10kΩ, v.s. GND
4	LLED	Laser Active LED - Anode (+), 5V over 470R, v.s. GND
5	PL+	Pilot Laser (+), v.s. GND
6	PDC-	Photo Diode Cathode (-) "
8	PEL+	Peltier element (+) TEC +
9;10	LCAT-	Laser Diode Cathode (-)
11	T1	Temperature Sensor 1 Input, default NTC10kΩ, v.s. GND
12	GND	Common Ground
13	1-24V	1 to 24V Supply, max. 500mA, vs. GND, supports fan
15	PEL-	Peltier element (-) TEC -

MODULATION INPUT BNC, 10kOhm impedance



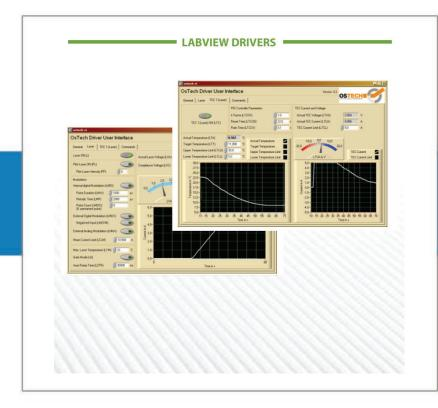
- digital modulation TTL - analog modulation 0 ~ 4V (4V = max current)



www.LaserLabSource.co phone: 406.219.1472 1820 W. Lincoln Street Bozeman, MT 59715







Product Warranty:

In addition to the standard full one year waranty, this product is offered with an additional 3 months of extended warranty for a total of 15 months of waranty coverage. The warranty includes all parts and labor. The warranty does not include customer induced product damage.

Our Customer Commitment:

i

You Get Direct, Fast Tech-Support from a Product ENGINEER ... Not a Sales Person

You get DIRECT access to the correct factory engineer for your product. We eliminate the sales person "middle-man" back and forth time delays resolving technical issues. No more "Contact Us" forms. Every product has an assigned engineer in our auto-messaging data base to give you direct, immediate access to the correct tech-support info.



You Get an Extended Warranty

All products from Laser Lab Source come with a 12 month factory warranty. Additionally, we offer and extra 3 months of warranty on top of the standard warranty. Warranty does not include customer induced product damage.



You Get the Lowest Factory-Direct Prices Worldwide

All of our 3rd party global suppliers set & quote their own direct pricing. There are NO Mark-Up's. You get their lowest direct price.